

MARKET MONITORING REPORT

Ancillary Services

September 2017

Abbreviations



ANRE - Romanian Energy Regulatory Authority

HHI - Herfindahl-Hirschman Index

BRP - Balance Responsible Party

BM - Balancing Market

DAM - Day Ahead Market

TSO - Transmission System Operator

DU – Dispatchable Unit

PN – Physical Notification

NDC - National Dispatching Center

C1 – The market share of the largest market participant

C3 – Total market share of top 3 market participants

NPS – Minimum number of residual generators

TTC – Total Transfer Capacity

NTC – Net Transfer Capacity

ATC – Available Transfer Capacity

CMBC - Centralised Market for Electricity Bilateral Contracts

IDM – Intraday Market

Public



According to the Commercial Code, Transelectrica, the Romanian Transmission System Operator, operates and monitors the activity of 3 types of markets: Balancing Market, Ancillary Services Market and Market for Allocation of Cross-Border Capacities.

Using the records from the markets data bases, Transelectrica prepares daily, weekly and monthly monitoring reports. A part of the data included in these reports (those data which are not confidential) are published on the website www.transelectrica.ro (section Transparency).



Ancillary Services

General Remarks

- The ANRE Decision no 907/22.06.2017 in compliance with HG 138/2013 and HG 941/2014, established hourly values of secondary, fast tertiary and slow tertiary reserves ensured through bilateral contracts, contracts with regulated quantities and prices, settled between Transelectrica and CE Hunedoara SA, the producer that holds qualified units for Ancillary Services supplying, for the time period 01 July 2017 ÷ 31 December 2017.
- The contracts signed between the Ancillary System Services Suppliers and Transelectrica covered 100% from TSO's necessary volume.
- The report contains requested quantities by Transelectrica (through NDC), contracted quantities based on ANRE decisions, bid amounts and realized quantities.
- 8 participants have supplied Ancillary Services: CE Hunedoara SA, CE Oltenia SA, Hidroelectrica SA, Romgaz SA, Bepco, Electro Energy Sud, Electrocentrale Bucuresti, Electrocentrale Galati SA.
- Transmission network losses have been contracted through CMBC market with: CE Oltenia (C101/2016, C162/2017, C163/2017), A Energy Ind (C235/2016), SN Nuclearelectrica (C123/2017), Menarom (C143/2017), Romgaz (C147/2017), NEXT ENERGY PARTNERS (C169/2017, C170/2017), total contracted quantity includes also the energy traded by Transelectrica on DAM, IDM and BM.

Ancillary Services

Statistic Data

Transelectrica [®]										
Societate Administrată în Sistem Dualist										

Average Prices [lei/hMW] and Costs [lei]					Quantities [hMW/h]							Participants		
Reserves	Average weighted prices [lei/hMW]	Contracted services costs [lei]	Penalties for unfulfilled contracted services [lei]	Total costs Ancillary Services [lei]	Reserves				Available regulation energy					
					Requested	Contracted	Realized	Not realized	average	min	max	Number	HHI	
Secondary regulation on / off consumption peak *	75.31	24,917,000.00	145,988.24	24,771,011.76	*500,00/428,33	*500,00/428,33	*498,70/426,95	*1,30/1,38	*524,35/452,31	*490/390	*572/526	3	4829	
Fast Tertiary Regulation	44.57	22,411,932.00	414,824.40	21,997,107.60	691.67	691.67	685.47	6.20				7	6513	
Slow Tertiary Regulation	19.95	10,052,640.00	0.00	10,052,640.00	700.00	700.00	700.00	0.00				3	5197	
Network losses (CMBC)	181.62	8,106,556.80	0.00	8,106,556.80	62	62	62	0.00				6	2651	
Network losses (total)	197.78	15,932,696.45	0.00	15,932,696.45										

* Secondary regulation band on /off peak

** Including contracted quantities on CMBC, DAM, BM and IDM

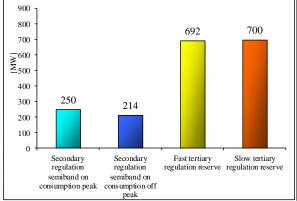
Note:

The average prices were calculated by deviding the total Ancillary Services to realized quantities

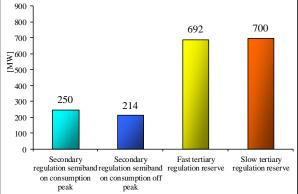
The network losses were contracted with CE Oltenia (C101/2016, C162/2017, C163/2017),

A Energy Ind (C235/2016), SN Nuclearelectrica (C123/2017), Menarom (C143/2017), Romgaz (C147/2017), NEXT ENERGY PARTNERS (C169/2017, C170/2017)

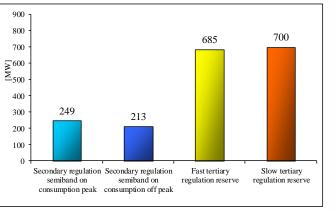
Average requested quantities [hMW/h]



Average contracted quantities [hMW/h]



Average realized quantities [hMW/h]



Public



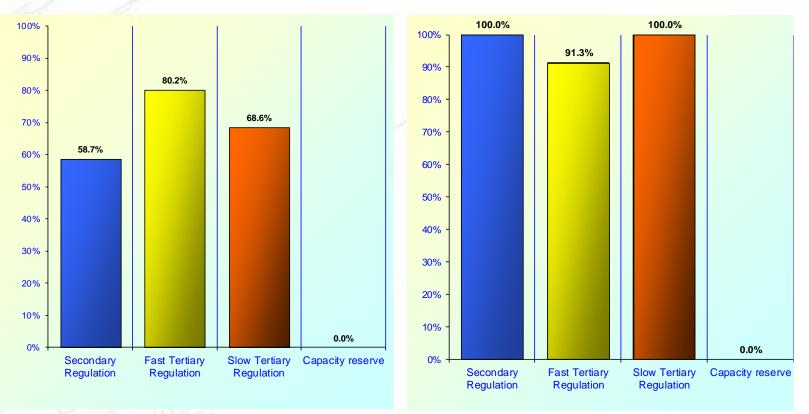
Ancillary Services

Market share of the most significant Ancillary Services Market Participants

Societate Administrată în Sistem Dualist

C1 (%) on type of regulation





Public





Email: Monitorizare.Piata@transelectrica.ro Fax:021 3035630

